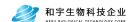
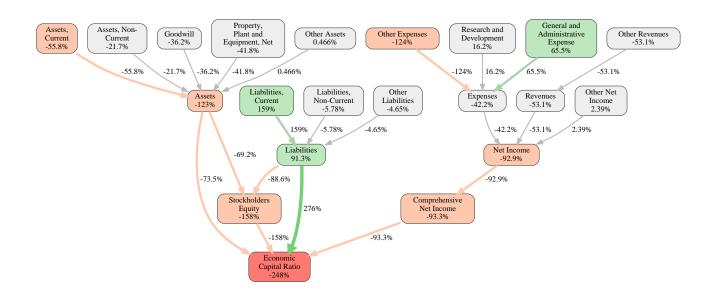


MEDICINAL PRODUCTS 2019

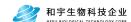


Heyu Biological Technology Corp Rank 47 of 50





MEDICINAL PRODUCTS 2019



Heyu Biological Technology Corp Rank 47 of 50

The relative strengths and weaknesses of Heyu Biological Technology Corp are analyzed with respect to the market average, including all of its competitors. We analyzed all variables having an effect on the Economic Capital Ratio.

The greatest strength of Heyu Biological Technology Corp compared to the market average is the variable Liabilities, Current, increasing the Economic Capital Ratio by 159% points. The greatest weakness of Heyu Biological Technology Corp is the variable Other Expenses, reducing the Economic Capital Ratio by 124% points.

The company's Economic Capital Ratio, given in the ranking table, is -254%, being 248% points below the market average of -5.9%.

Input Variable	Value in 1000 USD
Assets, Current	59
Assets, Non-Current	0
General and Administrative Expense	0
Goodwill	0
Liabilities, Current	296
Liabilities, Non-Current	0
Other Assets	0
Other Compr. Net Income	-2.6
Other Expenses	248
Other Liabilities	0
Other Net Income	0
Other Revenues	0
Property, Plant and Equipment, Net	0
Research and Development	0

Output Variable	Value in 1000 USD
Liabilities	296
Assets	59
Expenses	248
Revenues	0
Stockholders Equity	-237
Net Income	-248
Comprehensive Net Income	-249
Economic Capital Ratio	-254%

