
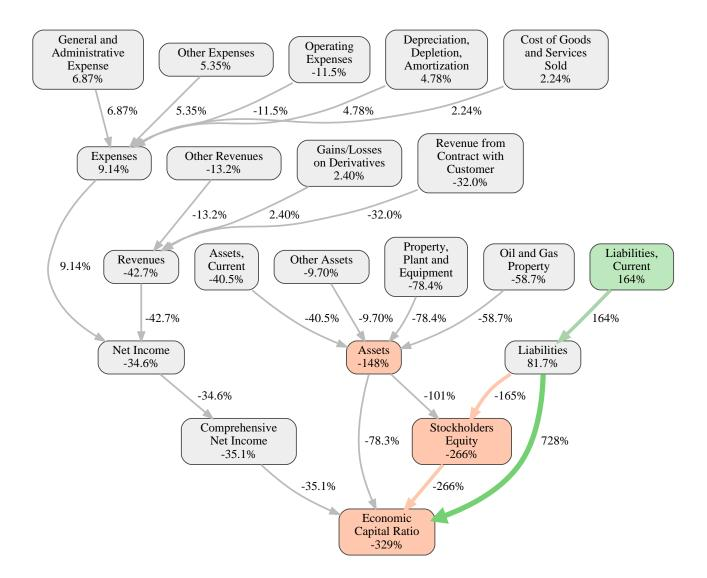
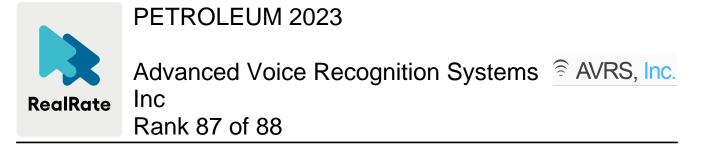
PETROLEUM 2023









The relative strengths and weaknesses of Advanced Voice Recognition Systems Inc are analyzed with respect to the market average, including all of its competitors. We analyzed all variables having an effect on the Economic Capital Ratio.

The greatest strength of Advanced Voice Recognition Systems Inc compared to the market average is the variable Liabilities, Current, increasing the Economic Capital Ratio by 164% points. The greatest weakness of Advanced Voice Recognition Systems Inc is the variable Property, Plant and Equipment, reducing the Economic Capital Ratio by 78% points.

The company's Economic Capital Ratio, given in the ranking table, is -250%, being 329% points below the market average of 79%.

Input Variable	Value in 1000 USD
Assets, Current	0.14
Cost of Goods and Services Sold	0
Deferred Tax Liab., Net	0
Depreciation, Depletion, Amortization	0
Gains/Losses on Derivatives	0
General and Administrative Expense	0
Liabilities, Current	344
Long-term Debt	0
Oil and Gas Property	0
Operating Expenses	47
Other Assets	0
Other Compr. Net Income	0
Other Expenses	0
Other Liabilities	0
Other Net Income	-2.0
Other Revenues	0
Property, Plant and Equipment	0
Revenue from Contract with Customer	0
Taxes	0

Output Variable	Value in 1000 USD
Liabilities	344
Assets	0.14
Revenues	0
Expenses	47
Stockholders Equity	-344
Net Income	-49
Comprehensive Net Income	-49
Economic Capital Ratio	-250%

